





• Fort High Gym, May 26 @ 11:00am

Contering Grad Song: Pomp and Circumstance

- FIND YOUR CHAIR WITH YOUR NAME ON IT. This will be your seat in Millennium Place for the ceremony. How you entered today is how you will enter at Millennium Place.
- Please pay attention if you are the beginning of a line or the end of a row.



Smart Choices

- Do not embarrass your family or the school
- No alcohol/drugs
- There will be several checkpoints in the line-up to crossing the stage.

Timeline: Doors open at 12:00pm



1. Doors open and grad gown pick up begins at 12:00pm 2. You must be ready and in your gown no later than 12:30 3. Lines get sorted (A-Z). Remember your staff leader. 4. Doors open at 12:00, families sit down and grads stay behind with staff leaders. 5. Processional @ 1:00pm ("Pomp and Circumstance) 6. If you are late, we are still starting at 1:00pm 7. File in Alphabetical order, performers in first 8. Ceremony starts after the processional



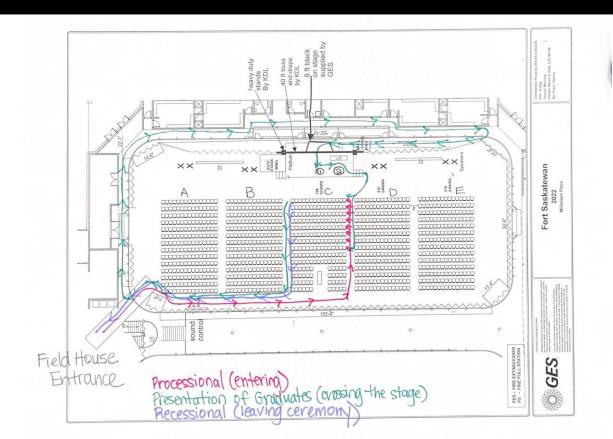


8. Crossing of the Stage (A-L), return to seats
9. Crossing of the Stage (M-Z), return to seats
10. Ceremony Finishes and throw the hat
11. Recessional, walk out in alphabetical order
12. Take a flower, give to someone you want to
thank

13. Take a picture or two, then RETURN YOUR GRAD GOWN

14. Return by 7:15 to lineup for the Grand March

Crossing the stage





The only changes here are the performers get into the alphabetical order.
Tassel goes on your RIGHT before you cross the stage!

Mitchel Adams - Matthew Lynds

Crossing the stage: Remember your place

- We are now going to practice crossing the stage. Same order as what you're sitting in except performers join in. Only get up when Gurp/Lexus announce your section.
- Do not exit your row until the previous row has cleared. People on the ends, pay attention!
- "We will ask the graduates A-L to get up and get ready to cross the stage"





• The only changes here are the performers get into the alphabetical order.

 Tassel goes on your RIGHT before you cross the stage!
 Rebecca Mattern - Jackson Yaworsky

Crossing the stage: Green means go!

- Mr. Edwards or Ms. Orchard will say your name
- You start walking. They read your future plans
- You will go out on the stage and find the "1".
- Smile!!!
- Ms. Poss will tell you when to stop and go
- Shake hands, then Starko will move the tassel from right to left at "2", Ms. Bennet will give you your certificate.
- Leave Stage and go back to your seat.
- "We are now ready for graduates M-Z"

Line Up: Remember your place!



 Please remember the person who goes in front of you and the person who is behind you. Pay attention if you are the end of a row. • If you are a performer, you will have to know where you are in the order so you can leave your performance seat and get in line for walking the stage.





- Once the ceremony is coming to an end, Mr. Starko will come to the podium and tell you to throw your hat. Give it a toss!!!
- Once the hats are thrown, you can retrieve a hat and then we will leave in the same line we walked in on.





- Please take a look over your future plans. This will be read as you cross the stage.
- If you have any edits, please make sure you hand them in to Ms. Peddle before you grab your lunch.
- If you have no edits you still need to hand them in.



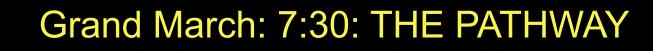


 If you have a name that is difficult for people to pronounce, please go see Mr. Edwards and Mrs. Orchard to phonetically sound/spell it out. We want to get it right!

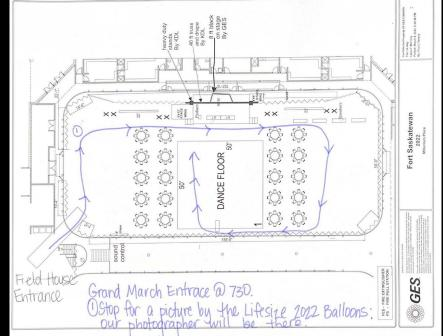




- Students will begin lining up at 7:15pm
- Mr. Starko/Mrs. Bennett will announce: "Please welcome Fort High's Graduating Class of 2022!"
- You will walk in with your date or special person (this can be anyone) and follow the path on the next slide.
- How you enter is not alphabetical, you can walk in however you get in the line.



• Walk in, get a photo at (1), get to the dance floor for the first dance.







Parking Lot and Entrance





- These slides will be posted on our website.
 Menu→Student life→Graduation
- ***Please remind your adult to take a look for their confirmation email from their ticket purchases. The email should have the section, row, and number of tickets purchased***



Reminders!



- Staff will be ensuring people are in their purchased seats. The seats will be marked by the last name of the graduate.
- Live streaming will be available on our website.
- Grad Pictures will be available on our website at some point. Keep checking: Menu→Student Life→Graduation





- DO NOT BE LATE.
- DO BE IN THE RIGHT STATE OF MIND.
- DO REMEMBER WHO YOU SIT BESIDE AND WHO YOU FOLLOW.
- Email: <u>renetta.peddle@eips.ca</u> if you have any questions.

 \bigcirc



GO GET YOUR FREE LUNCH!!! Thank you Ms. Adams and the commercial foods team! (and Bennett and Starko!) (hand in your future plans!)