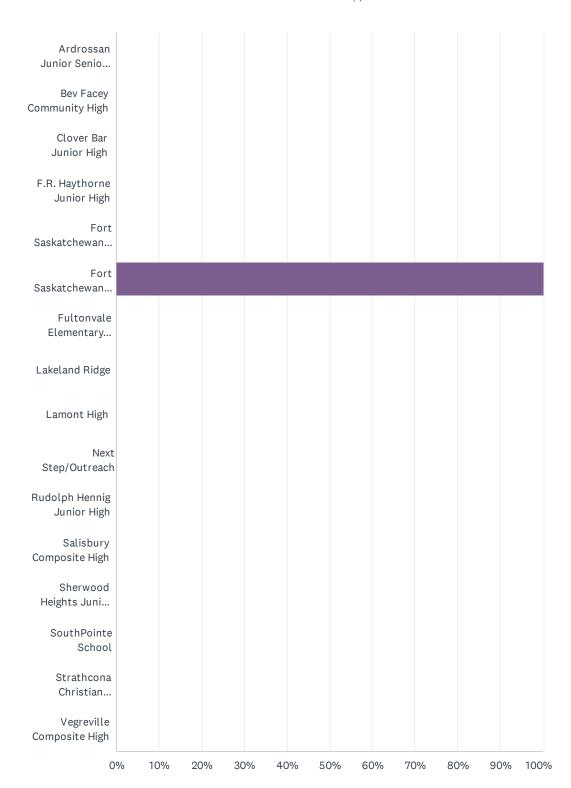
#### Q1 What school do you currently attend?



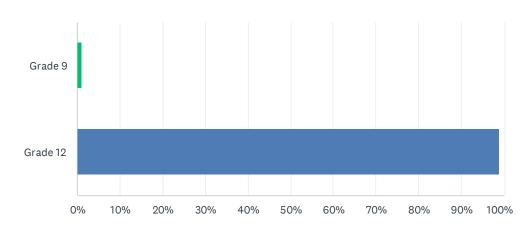


#### 2022-23 EIPS Annual Feedback Survey: Students

ANSWER CHOICES	RESPONSES	
Ardrossan Junior Senior High	0.00%	0
Bev Facey Community High	0.00%	0
Clover Bar Junior High	0.00%	0
F.R. Haythorne Junior High	0.00%	0
Fort Saskatchewan Christian	0.00%	0
Fort Saskatchewan High	100.00%	97
Fultonvale Elementary Junior High	0.00%	0
Lakeland Ridge	0.00%	0
Lamont High	0.00%	0
Next Step/Outreach	0.00%	0
Rudolph Hennig Junior High	0.00%	0
Salisbury Composite High	0.00%	0
Sherwood Heights Junior High	0.00%	0
SouthPointe School	0.00%	0
Strathcona Christian Academy Secondary	0.00%	0
Vegreville Composite High	0.00%	0
TOTAL		97

### Q2 What grade are you currently in?

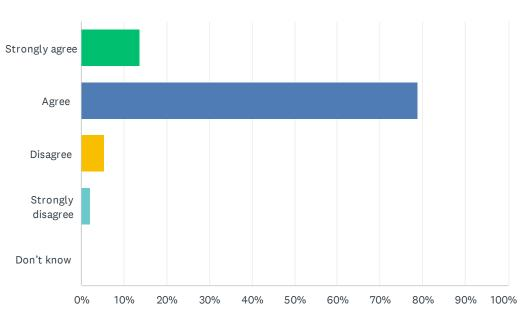
Answered: 97 Skipped: 0



ANSWER CHOICES	RESPONSES	
Grade 9	1.03%	1
Grade 12	98.97%	96
TOTAL		97

### Q3 At school, my individual learning needs are met.

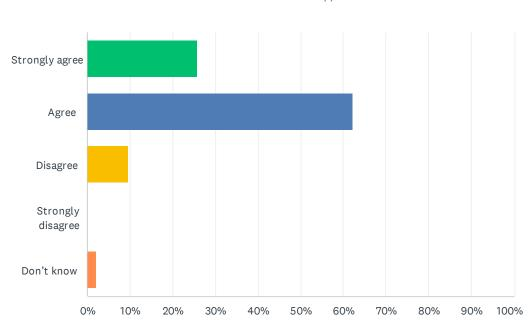




ANSWER CHOICES	RESPONSES	
Strongly agree	13.68%	13
Agree	78.95%	75
Disagree	5.26%	5
Strongly disagree	2.11%	2
Don't know	0.00%	0
TOTAL		95

#### Q4 At school, I'm encouraged to do my best.

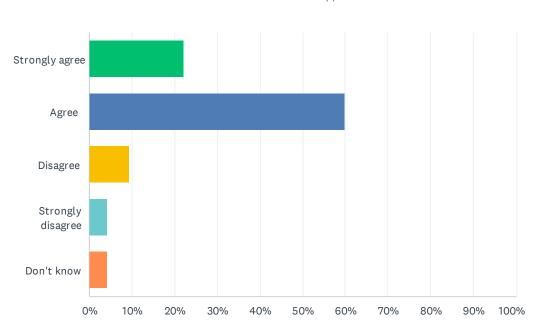




ANSWER CHOICES	RESPONSES	
Strongly agree	25.81%	24
Agree	62.37%	58
Disagree	9.68%	9
Strongly disagree	0.00%	0
Don't know	2.15%	2
TOTAL		93

### Q5 I'm demonstrating growth in literacy.

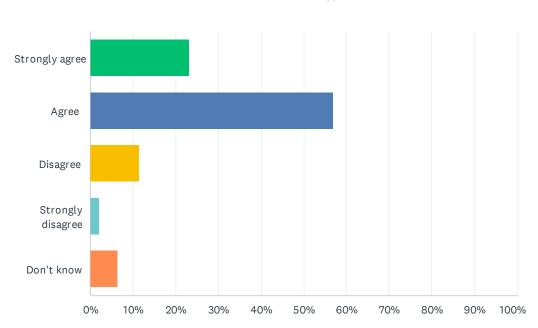




ANSWER CHOICES	RESPONSES	
Strongly agree	22.11%	21
Agree	60.00%	57
Disagree	9.47%	9
Strongly disagree	4.21%	4
Don't know	4.21%	4
TOTAL		95

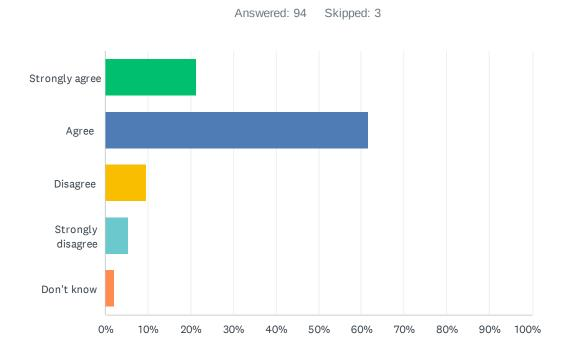
#### Q6 I'm demonstrating growth in numeracy.





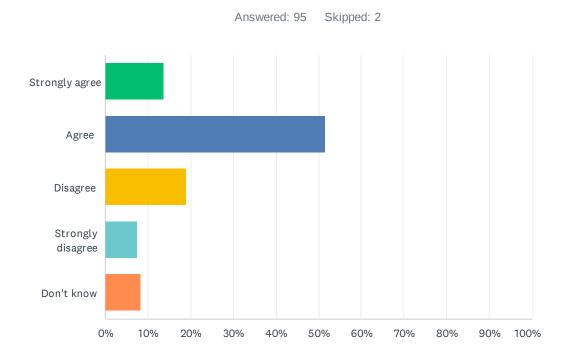
ANSWER CHOICES	RESPONSES	
Strongly agree	23.16%	22
Agree	56.84%	54
Disagree	11.58%	11
Strongly disagree	2.11%	2
Don't know	6.32%	6
TOTAL		95

### Q7 I have an understanding of First Nations, Métis and Inuit culture and history.



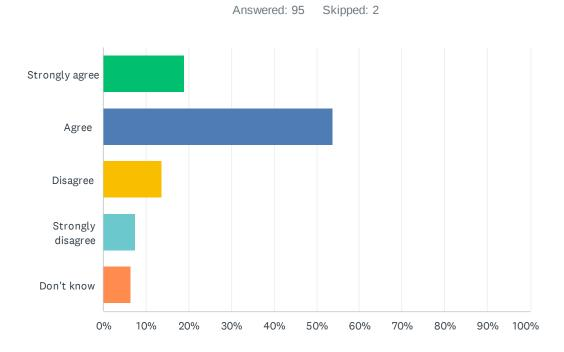
ANSWER CHOICES	RESPONSES	
Strongly agree	21.28%	20
Agree	61.70%	58
Disagree	9.57%	9
Strongly disagree	5.32%	5
Don't know	2.13%	2
TOTAL		94

### Q8 I'm learning the knowledge, skills and attitudes necessary to be successful in life.



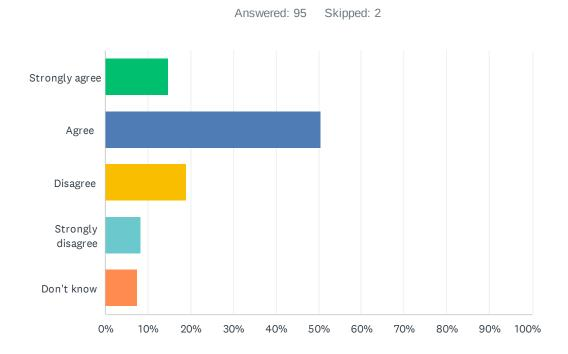
ANSWER CHOICES	RESPONSES	
Strongly agree	13.68%	13
Agree	51.58%	49
Disagree	18.95%	18
Strongly disagree	7.37%	7
Don't know	8.42%	8
TOTAL		95

#### Q9 I feel supported by my school as I prepare for life beyond high school.



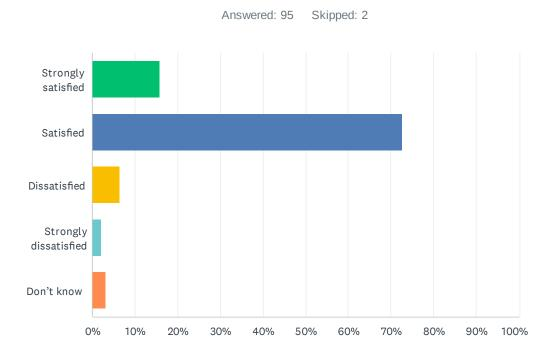
ANSWER CHOICES	RESPONSES	
Strongly agree	18.95%	18
Agree	53.68%	51
Disagree	13.68%	13
Strongly disagree	7.37%	7
Don't know	6.32%	6
TOTAL		95

#### Q10 I find my school work interesting and am engaged in my learning.



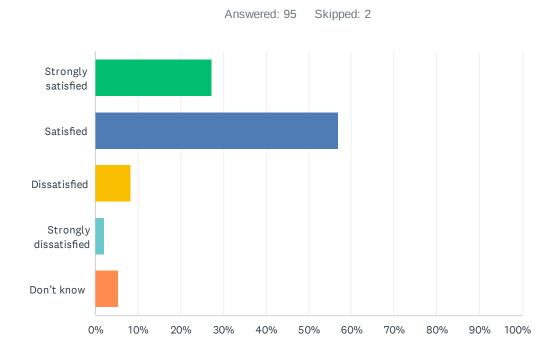
ANSWER CHOICES	RESPONSES	
Strongly agree	14.74%	14
Agree	50.53%	48
Disagree	18.95%	18
Strongly disagree	8.42%	8
Don't know	7.37%	7
TOTAL		95

### Q11 How satisfied are you with the quality of education you're receiving at your school?



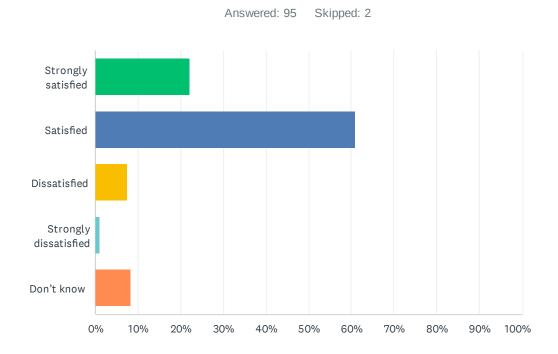
ANSWER CHOICES	RESPONSES	
Strongly satisfied	15.79%	15
Satisfied	72.63%	69
Dissatisfied	6.32%	6
Strongly dissatisfied	2.11%	2
Don't know	3.16%	3
TOTAL		95

#### Q12 How satisfied are you with the quality of teaching you're receiving?



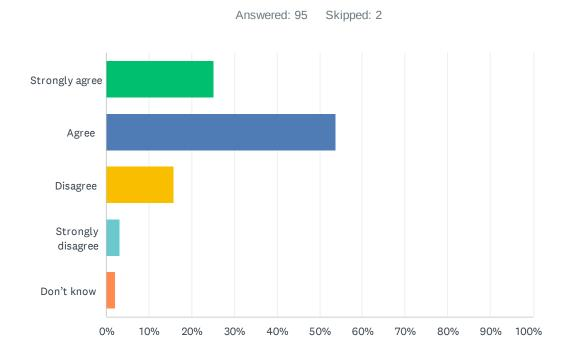
ANSWER CHOICES	RESPONSES	
Strongly satisfied	27.37%	26
Satisfied	56.84%	54
Dissatisfied	8.42%	8
Strongly dissatisfied	2.11%	2
Don't know	5.26%	5
TOTAL		95

#### Q13 How satisfied are you with the leadership at your school?



ANSWER CHOICES	RESPONSES	
Strongly satisfied	22.11%	21
Satisfied	61.05%	58
Dissatisfied	7.37%	7
Strongly dissatisfied	1.05%	1
Don't know	8.42%	8
TOTAL		95

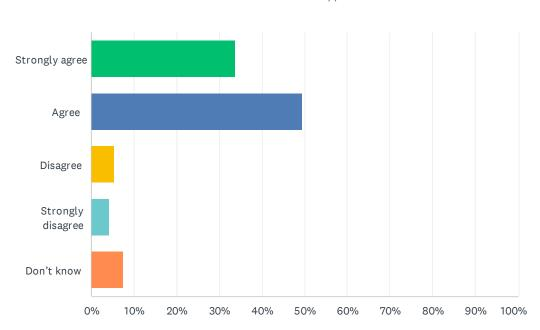
### Q14 My school encourages students to be responsible, respectful and engaged citizens.



ANSWER CHOICES	RESPONSES	
Strongly agree	25.26%	24
Agree	53.68%	51
Disagree	15.79%	15
Strongly disagree	3.16%	3
Don't know	2.11%	2
TOTAL		95

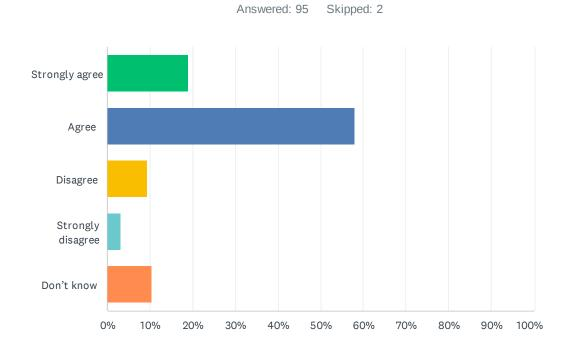
#### Q15 The staff at my school care about me.





ANSWER CHOICES	RESPONSES	
Strongly agree	33.68%	32
Agree	49.47%	47
Disagree	5.26%	5
Strongly disagree	4.21%	4
Don't know	7.37%	7
TOTAL		95

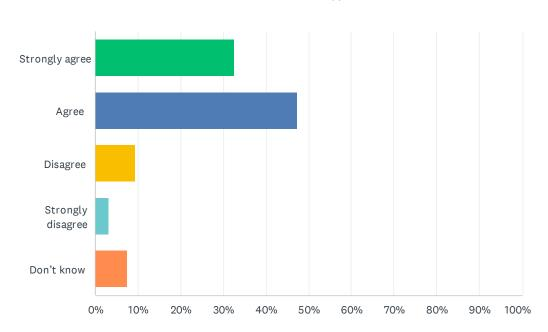
### Q16 My school expects students to behave responsibly, and if not, they're dealt with fairly.



ANSWER CHOICES	RESPONSES	
Strongly agree	18.95%	18
Agree	57.89%	55
Disagree	9.47%	9
Strongly disagree	3.16%	3
Don't know	10.53%	10
TOTAL		95

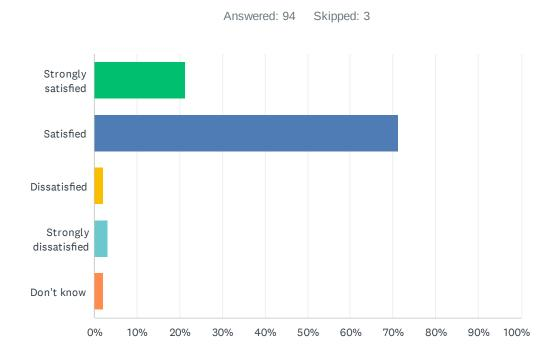
### Q17 My school is safe.

Answered: 95 Skipped: 2



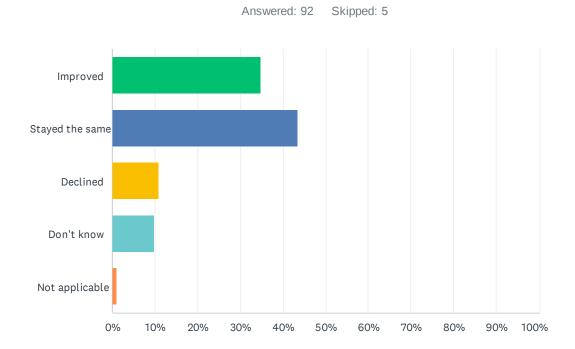
ANSWER CHOICES	RESPONSES	
Strongly agree	32.63%	31
Agree	47.37%	45
Disagree	9.47%	9
Strongly disagree	3.16%	3
Don't know	7.37%	7
TOTAL		95

### Q18 How satisfied are you with the resources available to support your learning?



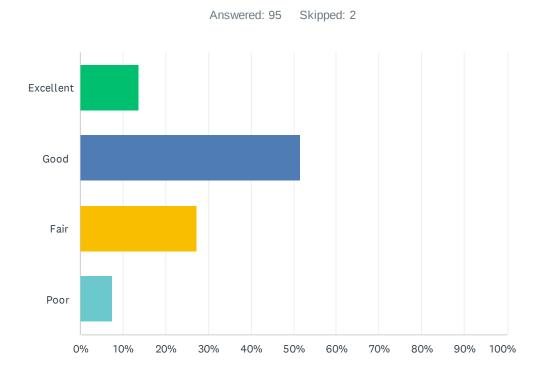
ANSWER CHOICES	RESPONSES	
Strongly satisfied	21.28%	20
Satisfied	71.28%	67
Dissatisfied	2.13%	2
Strongly dissatisfied	3.19%	3
Don't know	2.13%	2
TOTAL		94

### Q19 In your opinion, has the quality of education you've experienced improved, stayed the same or declined in the past three years?



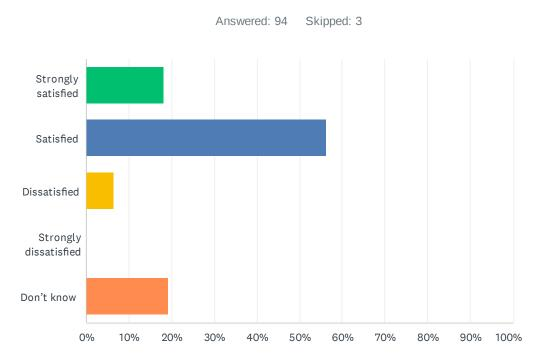
ANSWER CHOICES	RESPONSES	
Improved	34.78%	32
Stayed the same	43.48%	40
Declined	10.87%	10
Don't know	9.78%	9
Not applicable	1.09%	1
TOTAL		92

### Q20 How do you rate the physical condition of your school?



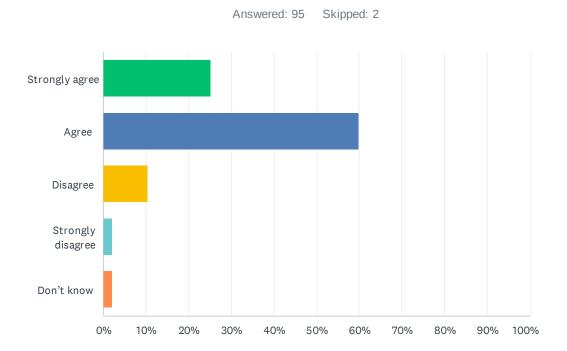
ANSWER CHOICES	RESPONSES	
Excellent	13.68%	13
Good	51.58%	49
Fair	27.37%	26
Poor	7.37%	7
TOTAL		95

Q21 How satisfied are you with the opportunities provided for your parents and caregivers to be involved in your education? Refer to the EIPS Parent Engagement overview for examples of involvement and engagement opportunities that help support student success.



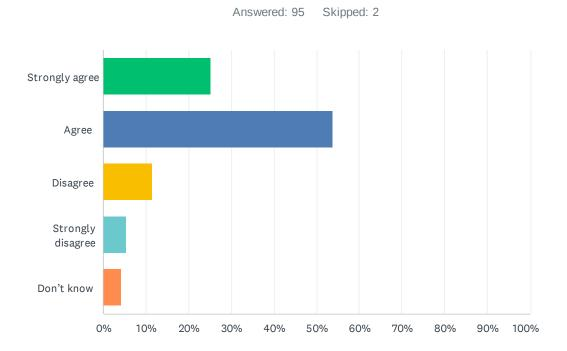
ANSWER CHOICES	RESPONSES	
Strongly satisfied	18.09%	17
Satisfied	56.38%	53
Dissatisfied	6.38%	6
Strongly dissatisfied	0.00%	0
Don't know	19.15%	18
TOTAL		94

### Q22 Teachers keep me informed about my progress and achievement in my courses.



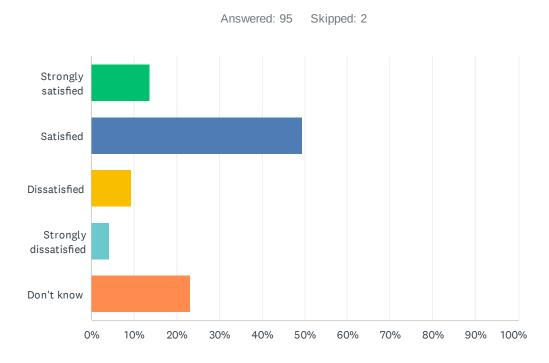
ANSWER CHOICES	RESPONSES	
Strongly agree	25.26%	24
Agree	60.00%	57
Disagree	10.53%	10
Strongly disagree	2.11%	2
Don't know	2.11%	2
TOTAL		95

### Q23 I can openly and honestly communicate with teachers, staff and students at my school.



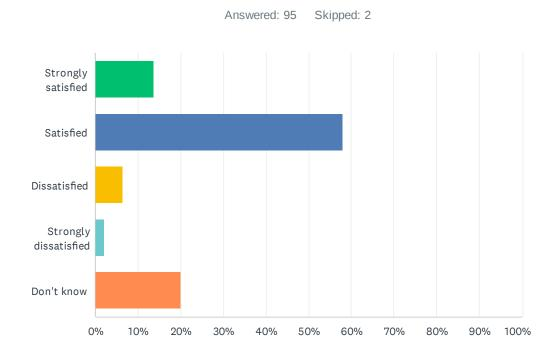
ANSWER CHOICES	RESPONSES	
Strongly agree	25.26%	24
Agree	53.68%	51
Disagree	11.58%	11
Strongly disagree	5.26%	5
Don't know	4.21%	4
TOTAL		95

# Q24 How satisfied are you with the Division's commitment to engaging stakeholders—including students—about matters that affect decision-making and public education?



ANSWER CHOICES	RESPONSES	
Strongly satisfied	13.68%	13
Satisfied	49.47%	47
Dissatisfied	9.47%	9
Strongly dissatisfied	4.21%	4
Don't know	23.16%	22
TOTAL		95

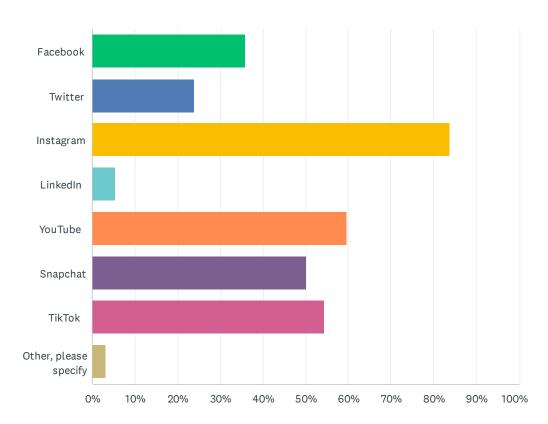
## Q25 How satisfied are you with the Division's commitment to advocating for public education?



ANSWER CHOICES	RESPONSES	
Strongly satisfied	13.68%	13
Satisfied	57.89%	55
Dissatisfied	6.32%	6
Strongly dissatisfied	2.11%	2
Don't know	20.00%	19
TOTAL		95

## Q26 The Division and schools often share news and information on social media. Which of the following social media platforms do you use? Check all that apply.





ANSWER CHOICES	RESPONSES	
Facebook	35.87%	33
Twitter	23.91%	22
Instagram	83.70%	77
LinkedIn	5.43%	5
YouTube	59.78%	55
Snapchat	50.00%	46
TikTok	54.35%	50
Other, please specify	3.26%	3
Total Respondents: 92		